



PASSENGER ELEVATORS

Ceiling Design Signal Fixtures Interior Hall Design Observation Cars Materials and Colors

Designed to European standards

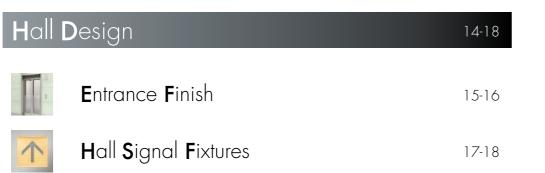
GUIDF

DESIGN

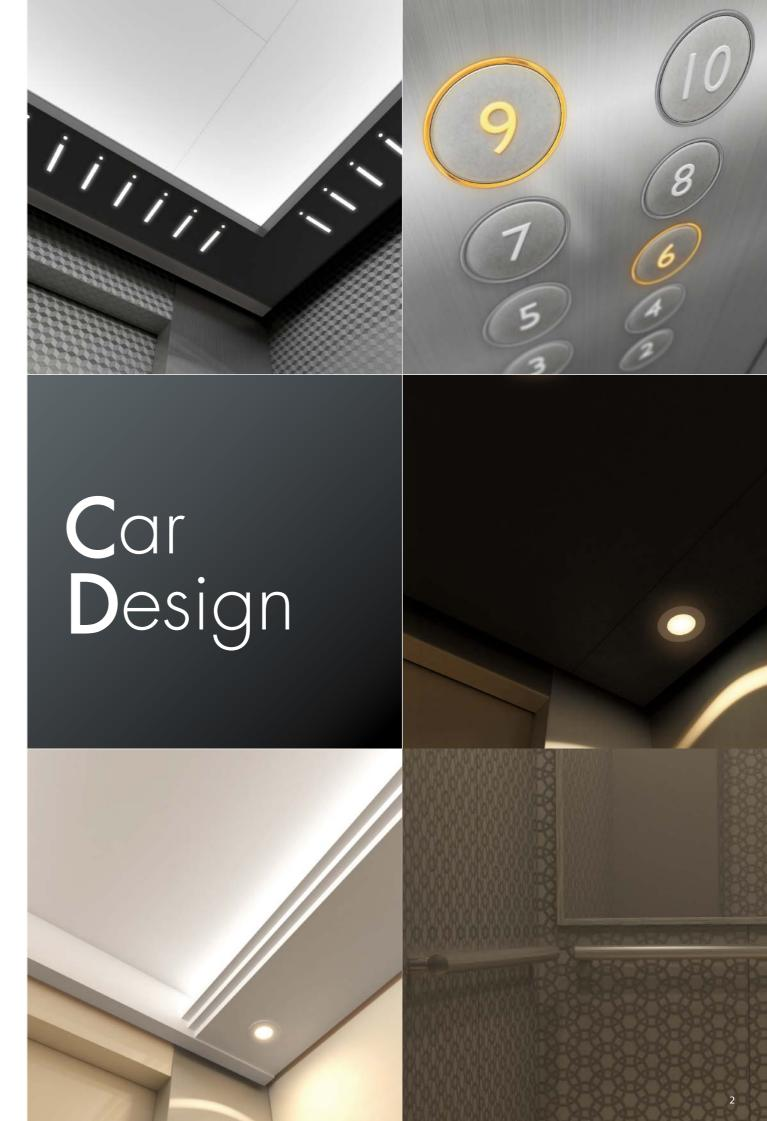
Contents



Car [Design	2-13
	Ceiling Variation & Car Finish	3-10
9 6 6 9 9 9 9 9 9 9 9	Car Operating Panels	11-12
	Interior	13











Sophisticated atmosphere created by downlights and shadows

LED





Car Design Example

Ceiling	— Panel: L210 (in above image) – Painted steel sheet [Y055: Dark gray] or
-	L210S (optional) – Stainless-steel, hairline-finish
	Lighting: Downlights (LEDs)
Walls	 Colored stainless-steel, hairline-finish (Bronze)
Transom panel ———	 Colored stainless-steel, hairline-finish (Bronze)
Doors	 Colored stainless-steel, hairline-finish (Bronze)
Front return panels —	 Stainless-steel, hairline-finish
Kickplate	 Stainless-steel, hairline-finish
Flooring	— PR812: Dim-gray
Car operating panel —	— CBV1-N732
Handrail	— YH-59S (three sides)
Mirror	— None

Design Change Variations

Ceiling (L210S) — Walls ————	Panel: Stainless-steel, hairline-finish Stainless-steel, hairline-finish
Flooring ———	PR812: Dim-gray
Handrail —	YH-59S (rear side only)
Mirror —	None





Ceiling (L210) — Walls ————	 Panel: Painted steel sheet [Y055: Dark gray] Stainless-steel, hairline-finish with etched pattern (EPA-2)
Flooring	PR810: Ocher
Handrail —	– YH-59S (three sides)
Mirror —	– YZ-52A (Half-size)

Ceiling (L210S) — Walls ————
Flooring —
Handrail — —
Mirror —

– Panel: Stainless-steel, hairline-finish – Painted steel sheet [Y014: Red-violet] – PR812: Dim-gray – None – None





Ceiling (L210) —	
Walls —	
Flooring ——	
Handrail ———	
Mirror ———	

– Panel: Painted steel sheet [Y033: White] – Painted steel sheet [Y033: White] – PR803: Gray – YH-59M (rear side only) – YZ-55SN (Full height) Car Design

Hall Design


Dbservation Co VEXIEZ-MRL Only)

aterials and Color:



Softly lit illuminated ceiling with a sparkling slitted frame

LED





Car Design Example

Ceiling (L400)	Panel: Painted steel sheet [Y055: Dark gray] Lighting: Indirect lighting (LEDs)
Walls	Stainless-steel, hairline-finish with etched pattern (EPA-4)
Transom panel	Stainless-steel, hairline-finish with etched pattern (EPA-4)
Doors	Stainless-steel, hairline-finish with etched pattern (EPA-4)
Front return panels	Stainless-steel, hairline-finish
Kickplate	Stainless-steel, hairline-finish
Flooring	PR810: Ocher
Car operating panel ——	CBV3-N712
Handrail	YH-59M (rear side only)
Mirror	None

Design Change Variations

lored stainless-steel, hairline-finish with ched pattern (Gold EPA-1)
812: Dim-gray ne 2-55SN (Full height)





Ceiling (L400) —	– Panel: Painted steel sheet [Y073: Light beige]
Walls	 Stainless-steel, mirror-finish
Flooring ——	– PR812: Dim-gray
Handrail —	– YH-59S (three sides)
Mirror —	– None

Ceiling (L400) —— Walls ————	Panel: Painted steel sheet [Y055: Dark gray] Painted steel sheet [Y055: Dark gray]
Flooring ———	PR803: Gray
Handrail — —	YH-59M (rear side only)
Mirror —	YZ-55SN (Full height)





Panel: Painted steel sheet [Y055: Dark gray]
 Painted steel sheet [Y071: Neutral beige]
 PR812: Dim-gray
 YH-59S (rear side only)
 YZ-52A (Half-size)

Hall Desig

Car Design

Observation C (NEXIEZ-MRL Only)

Materials and Colors



Terraced design with illusion of increased ceiling height





Car Design Example

Ceiling ———	Panel: N300 (in above image) – Painted steel sheet [Y033: White] or N300S (optional) – Stainless-steel, hairline-finish Lighting: Central indirect lighting and downlights
Walls	Painted steel sheet [Y016: Light brown]
Transom panel	Painted steel sheet [Y016: Light brown]
Doors	Painted steel sheet [Y016: Light brown]
Front return panels	Stainless-steel, hairline-finish
Kickplate	Stainless-steel, hairline-finish
Flooring	PR803: Gray
Car operating panel —	CBV3-N732
Handrail	None
Mirror	YZ-55SN (Full height)

Design Change Variations

Ceiling (N300S) — Walls —————	 Panel: Stainless-steel, hairline-finish Stainless-steel, hairline-finish
Flooring ———	– PR803: Gray
Handrail —	 YH-59M (rear side only)
Mirror	– None





Ceiling (N300) —	 Panel: Painted steel sheet [Y033: White]
Walls	 Painted steel sheet [Y116: Blue]
Flooring	— PR812: Dim-gray
Handrail ———	— YH-59S (rear side only)
Mirror —	— YZ-55SN (Full height)

Ceiling (N300) Walls	
Flooring —	
Flooring —	

Hooring ——— Handrail ——— Mirror ———— Panel: Painted steel sheet [Y033: White] Stainless-steel, hairline-finish with etched pattern (EPA-3) PR812: Dim-gray None None





Ceiling (N300)	
Walls —	
Flooring ——	
Handrail ——	
Mirror ———	

Panel: Painted steel sheet [Y033: White]
 Painted steel sheet [Y004: Beige]
 PR803: Gray
 YH-59S (three sides)
 YZ-53A (2-mirror set)

Hall Des

Car Design

Observation Co NEXIEZ-MRL Only)

Naterials and Color:



Ceiling with emergency trap door for EN81-72

NEXIEZ-MRL Only

*Not applicable to observation car.





Car Design Example

Ceiling (FE10)	Panels: [Center] Painted steel sheet [Y033: White] with emergency trap door [Side] Milky white resin panels
M/- II-	Lighting: Lighting on both sides
Walls	Painted steel sheet [Y033: White]
Transom panel ———	 Painted steel sheet [Y033: White]
Doors	Painted steel sheet [Y033: White]
Front return panels	Stainless-steel, hairline-finish
Kickplate	Stainless-steel, hairline-finish
Flooring	PR812: Dim-gray
Car operating panel —	CBV1-N738
Handrail	YH-59M (three sides)



Note: This ladder will be used for rescue operation in case of an emergency.





Car Finishes Please refer to pages 21 and 22 for materials and colors.

Materials/Finishes	Walls	Transom panel	Doors	Front return panels	Kickplate	Flooring	Sill
Stainless-steel, hairline-finish	Standard	Standard	Standard	Standard	Optional		
Painted steel sheet	Optional	Optional	Optional	Optional ^{*3}	Optional ^{*4}		
Stainless-steel, hairline-finish with etched pattern*1	Optional	Optional	Optional				
Colored stainless-steel, hairline-finish	Optional	Optional	Optional		Optional		
Colored stainless-steel, hairline-finish with etched pattern *2	Optional	Optional	Optional				
Stainless-steel, mirror-finish	Optional	Optional	Optional	Optional			
Aluminum					Standard		
Glass windows [1300(H)×300(W)] ^{*5}			Optional				
See-through doors ^{*5}			Optional				
Durable vinyl tiles (2mm thick)						Standard	
Aluminum checkered plate (3t)						Optional	
Rubber tile/carpet/marble/granite (supplied by customer)						Optional	
Extruded hard aluminum							Standard
Stainless-steel							Optional

Notes:

*1: Etching pattern EPA-1~6 only. *2: Etching pattern EPA-1~3 only.

*3: Painted steel sheet may not be available for front return panel depending on the manufacturing factory, please consult our local agents for details.

*4: Only available in dark gray.
*5: Please consult our local agents for the production terms, etc.

Simple and easy to coordinate with various car designs



Car Design Example

Ceiling (S00)	Panel: Painted steel sheet [Y033: White] with a milky white resin lighting cover
	Lighting: Central lighting
Walls	Stainless-steel, hairline-finish
Transom panel ——	Stainless-steel, hairline-finish
Doors	Stainless-steel, hairline-finish
Front return panels -	Stainless-steel, hairline-finish
Kickplate —	Aluminum
Flooring	PR803: Gray
Car operating panel	CBV1-N712
Handrail	YH-59S (three sides)

Car Design

Car Operating Panels

For side wall



12

Interior

Mirrors



YZ-52A Half-size







YZ-55SN Full height

Handrails



YH-59S (Stainless-steel, hairline-finish)



YH-59G (Stainless-steel, mirror-finish [Gold])



YH-59M (Stainless-steel, mirror-finish)



YH-57S (Stainless-steel, hairline-finish)

Hall Design




Entrance Finish



Narrow Jamb Standard



Entrance Design Example



E-212

Square Jamb with Transom Panel



Jam Tran Doo Hall Hall

E-202

Square Jamb



Entrance Design Example of E-302

Jamb -Stainless-steel, hairline-finish Painted steel sheet (Y014: Red-violet) Doors -Hall position indicator — PIH-D417 - HBV1-C710N Hall button —



Entrance Design Example of E-312

el, hairline-finish
el, hairline-finish
1

Entrance Finishes Please refer to pages 21 and 22 for materials and colors.

Materials/Finishes	Jamb	Transom panel	Doors	Sill
Stainless-steel, hairline-finish (SUS-HL)	Standard	Optional	Standard	
Painted steel sheet	Optional	Optional	Optional	
Stainless-steel, hairline-finish with etched pattern (SUS-HE)		Optional	Optional	
Stainless-steel, mirror-finish (SUS-M)			Optional	
Glass windows [1300(H)×300(W)]*			Optional	
See-through doors [*]			Optional	
Extruded hard aluminum				Standard
Stainless-steel				Optional

*Please consult our local agents for the production terms, etc.

E-312 Splayed Jamb with Transom Panel

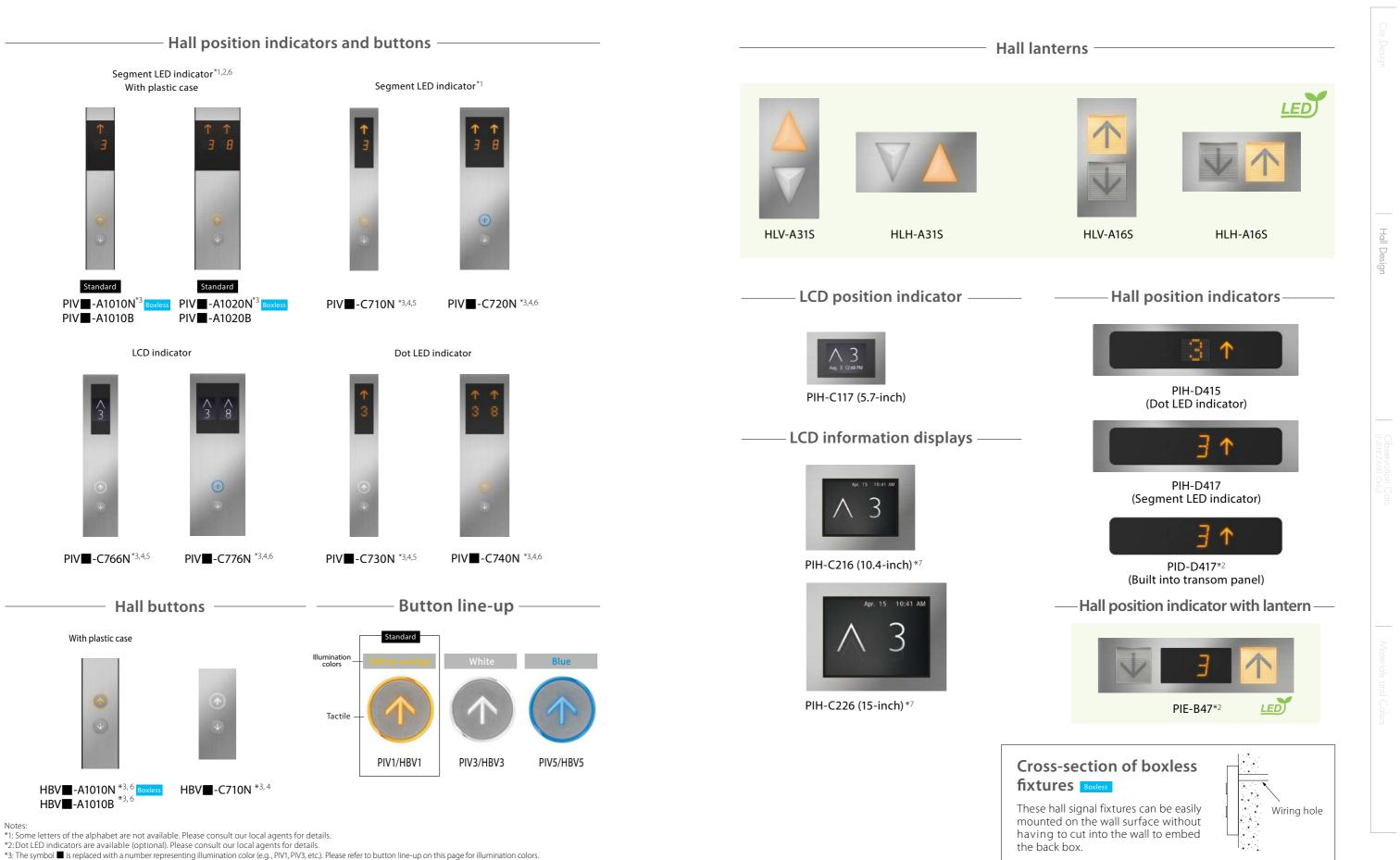
Entrance Design Example of E-312

nb	Stainless-steel, hairline-finish
nsom panel ——	Stainless-steel, hairline-finish
ors	See-through doors *
l lantern ———	HLV-A31S
l button ———	HBV1-C710N



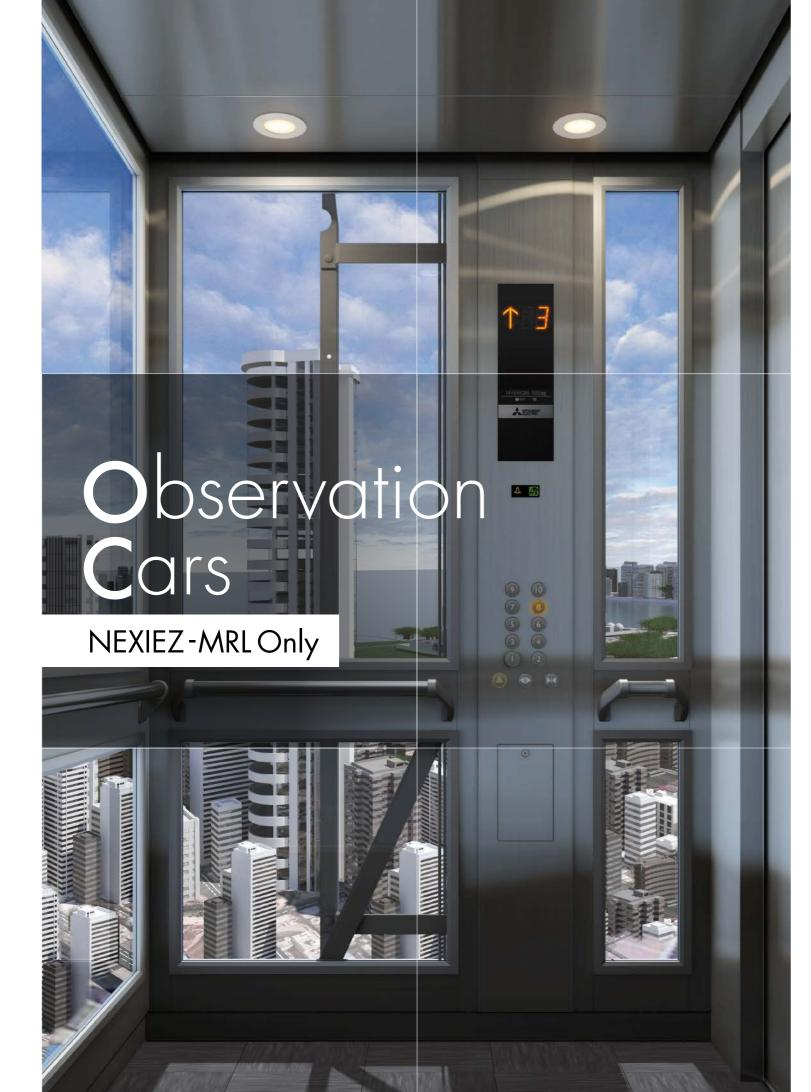
Hall Design

Hall Signal Fixtures



- *4: Faceplates with stainless-steel, mirror-finish are also available (optional). Please consult our local agents for details.
- *5: These types are applicable to EN81-70 compliant elevators only in 1C-2BC where one car is controlled independently.
- *6: These types are not applicable to elevators complying with EN81-70.

*7: Only elevators status messages are available.



Natural light gives the car a spacious atmosphere





Ceiling Lighting Mullions (interior

Mullions (exterior

Windows

Glass frames — Transom panel

Glass Arrangements



NY-30C Both sides



NY-30D Rear & one side





	L210S	Doors	Stainless-steel,
	Downlights (LEDs)		hairline-finish
or)-	Stainless-steel,		with glass window
	hairline-finish	Front return panel –	Stainless-steel,
or)-	Painted finish		hairline-finish
	(N5.5: gray)	Kickplate ———	Stainless-steel,
	Transparent		hairline-finish
	flat glass	Flooring ———	PR812: Dim-gray
	Aluminum	${\rm Caroperatingpanel}-$	CBV1-N712
	Stainless-steel,	Handrail ———	Stainless-steel,
	hairline-finish		hairline-finish
			(YH-55S)



NY-30A



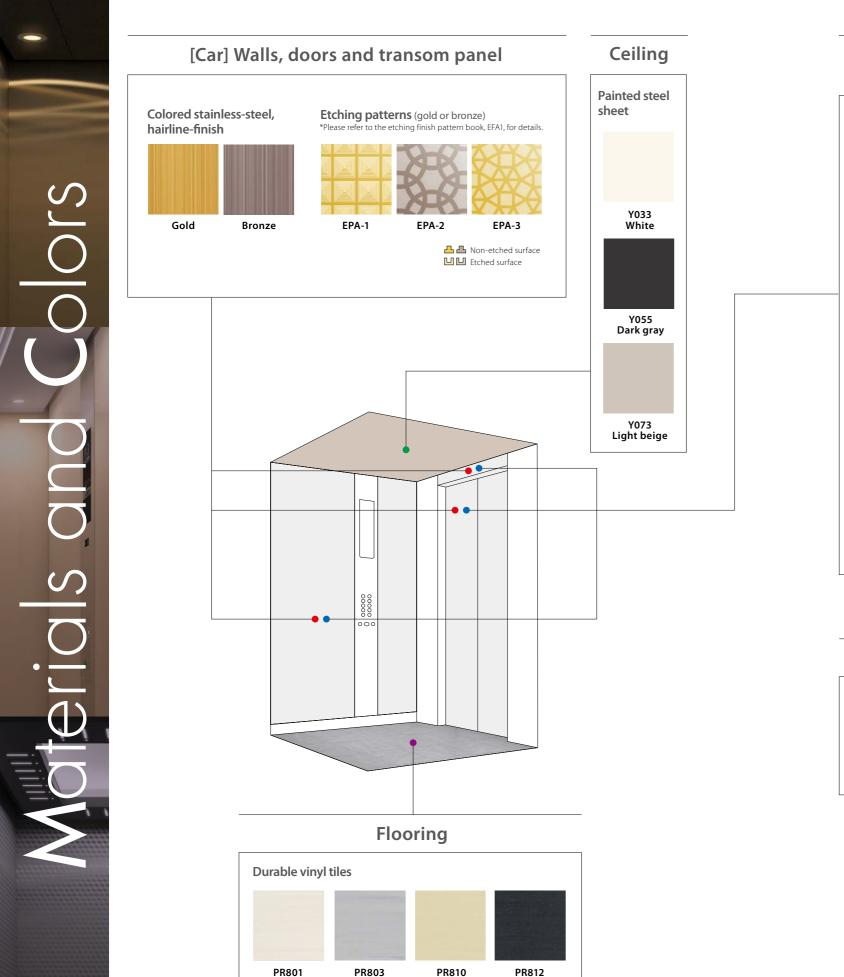
NY-30B Rear



NY-30E Rear & one side

Observation Co (NEXIEZ-MRL Only)

Actual colors may differ slightly from those shown. Please consult our local agents for finishes, production terms, etc. of the cars shown in this page.

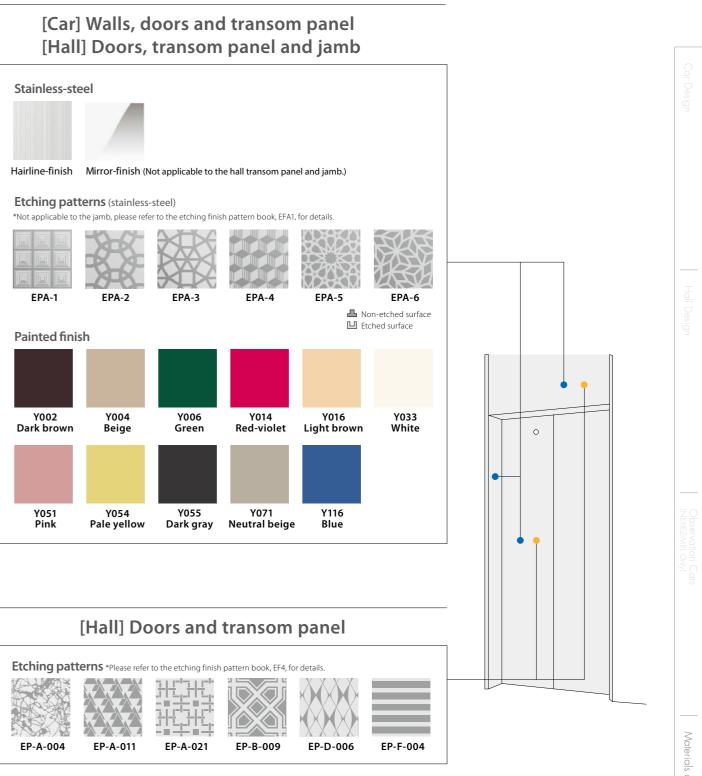


Ocher

Dim-gray

Gray

Cream beige



Etching pat	terns *Please refe	r to the etching finish	n pattern book, EF4, fo	or details.
				×
EP-A-004	EP-A-011	EP-A-021	EP-B-009	EP-I

and Colors

22



State-of-the-Art Factories... For the Environment. For Product Quality.

Mitsubishi Electric elevators and escalators are currently operating in approximately 90 countries around the globe. Built placing priority on safety first, our elevators, escalators and building system products are renowned for their excellent efficiency, energy savings and comfort. The technologies and skills cultivated at the Inazawa Works and 13 overseas manufacturing factories are utilized in a global network that provides sales, installation and maintenance in support of maintaining and improving product quality.

As a means of contributing to the realization of a sustainable society, we consciously consider the environment in business operations, proactively work to realize a low-carbon, recycling-based society, and promote the preservation of biodiversity.

ISO9001/14001 certification


Mitsubishi Electric Corporation Inazawa Works has acquired ISO 9001 certification from the International Organization for Standardization based on a review of quality management. The plant has also acquired environmental management system standard ISO 14001 certification.





Mitsubishi Elevator Asia Co., Ltd. has acquired ISO 9001 certification from the International Organization for Standardization based on a review of quality management. The plant has also acquired environmental management system standard ISO 14001 certification.





Eco Changes is the Mitsubishi Electric Group's environmental statement, and expresses the Group's stance on environmental management. Through a wide range of businesses, we are helping contribute to the realization of a sustainable society.

MITSUBISHI ELECTRIC CORPORATION

Visit our website at: http://www.MitsubishiElectric.com/elevator/

008

A Safety Tips: Be sure to read the instruction manual fully before using this product.